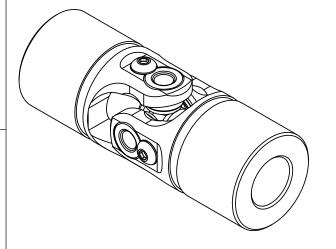
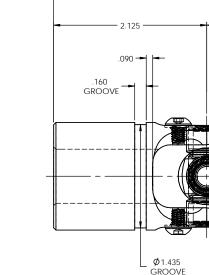
REVISIONS

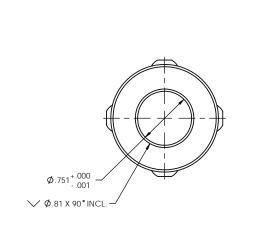
ZONE REV. DESCRIPTION DATE APPROV



## INFORMATION IN THIS DRAWING PROVIDED FOR REFERENCE ONLY

-.03 x 45° TYP.





TYPICAL BOTH ENDS

## NOTE(s), UNLESS OTHERWISE SPECIFIED.

- (1) UNIVERSAL JOINT IS MARKED W/ "BELDEN" LOGO, PART NUMBER / DRAWING NUMBER, REVISION LEVEL (IF ANY), DATE OF MANUFACTURE (MO/YR), AND BELDEN JOB NUMBER.
- (2) UNIVERSAL JOINT IS LUBRICATED w/ TRIBOLUBE 12, NLGI GRADE 2, MULTI-PURPOSE SYNTHETIC GREASE.

Ø1.63 SWING DIA.

- (3) UNIVERSAL JOINT IS CAPABLE OF OPERATING AT ANY ANGLE UP TO AND INCLUDING 45°, 90° FOR THE DOUBLE UNIVERSAL JOINT
- (4) UNIVERSAL JOINT HAS STANDARD GROOVES TO ACCEPT INSTALLATION OF PROTECTIVE COVERS (BOOTS). BOOTS AVAILABLE SEPARATELY. REFER TO BELDEN CATALOG, WEBSITE, OR CONTACT BELDEN SALES.
- (5) REFER TO BELDEN CATALOG, WEBSITE, OR CONTACT BELDEN SALES FOR TORQUE CAPACITY.
- (6) THIS DRAWING REPRESENTS A STANDARD BELDEN ITEM.
  CUSTOM UNIVERSAL JOINTS ARE AVAILABLE UPON REQUEST. PLEASE CONTACT BELDEN SALES.

## BELDEN PART NUMBER: UJ-NB1500x750

## DO NOT SCALE DRAWING

ı	UNLESS OTHERWISE SPECIFIED CHAMFER ALL HOLES	STANDARD TOLERANCES, UNLESS OTHERWISE SPECIFIED	MATERIAL ALL COVICTEES		NAME	DATE		Belden Incorp	orate	ed
	BREAK ALL SHARP CORNERS DE-BURR ALL FEATURES 63		ALLOY STEEL HEATTREAT N/A	DRAWN	JP	17SEP13	www.beldenuniversal.com			
		DIMENSIONS ARE IN INCHES [mm]		CHECKED	RNK	17SEP13	ASSEMBLY,			
		ANGULAR MACHINED: ±1.0° I		ENG APPR.	RNK	17SEP13			LY,	
	125/	FRACTIONAL: ±.015" TWO PLACE DECIMAL: ±.010"	IV/A	MFG APPR.				NEEDLE BEA	RING	G.
	MILLED SURFACES:	THREE PLACE DECIMAL: ±.005" FOUR PLACE DECIMAL: ±.0005"		Q.A.				UNIVERSAL		
1	PROPRIETARY AND CONFIDENTIAL	CONCENTRICITY: .0025" T.I.R.		COMMENTS:		011112110712001111				
	HE INFORMATION CONTAINED IN THIS	ALL HOLES TO BE LOCATED ON CENTERLINE ( $\mathbb{Q}$ ) WITHIN .005* T.I.R.	FINISH			SIZE	DWG. NO.		REV	
	DRAWING IS THE SOLE PROPERTY OF BELDENINCORPORATED. ANY		NONE				C	UJ-NB1500x	750 l	
	REPRODUCTION IN PART OR AS A WHOLE WITHOUT THE WRITTEN PERMISSION OF	INTERPRET GEOMETRIC TOLERANCES				<b>O</b> 03 112 1000X700				
	BELDEN INCORPORATED IS PROHIBITED.	I.A.W. ANSI Y14.5M-1982					SCALE	E: 3:2 WT (Lbs): 1.323	SHEE	T 1 OF 2

Pade Tot 1

4.250±.010