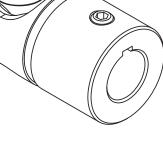
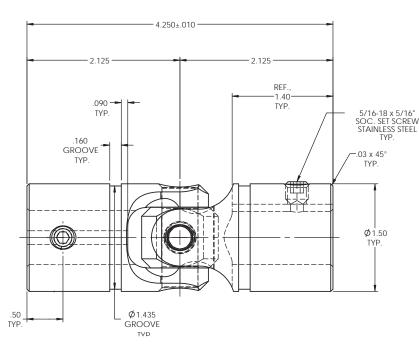
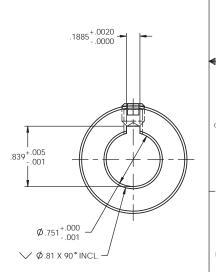
REVISIONS

ZONE REV. DESCRIPTION DATE APPROVED

INFORMATION IN THIS DRAWING PROVIDED FOR REFERENCE ONLY







TYPICAL BOTH ENDS

NOTE(s), UNLESS OTHERWISE SPECIFIED.

- (1) UNIVERSAL JOINT IS MARKED W/ "BELDEN" LOGO, PART NUMBER / DRAWING NUMBER, REVISION LEVEL (IF ANY), DATE OF MANUFACTURE (MO/YR), AND BELDEN JOB NUMBER.
- (2) UNIVERSAL JOINT IS LUBRICATED w/ LUBRIPLATE 1200-2, NLGI GRADE 2, AW/EP, LITHIUM GREASE OR EQUIVALENT.
- (3) UNIVERSAL JOINT IS CAPABLE OF OPERATING AT ANY ANGLE UP TO AND INCLUDING 45°.
- (4) UNIVERSAL JOINT HAS STANDARD GROOVES TO ACCEPT INSTALLATION OF PROTECTIVE COVER (BOOT). BOOT AVAILABLE SEPARATELY. REFER TO BELDEN CATALOG, WEBSITE, OR CONTACT BELDEN SALES.
- (5) REFER TO BELDEN CATALOG, WEBSITE, OR CONTACT BELDEN SALES FOR TORQUE CAPACITY.
- (6) THIS DRAWING REPRESENTS A STANDARD BELDEN ITEM.
 CUSTOM UNIVERSAL JOINTS ARE AVAILABLE UPON REQUEST. PLEASE CONTACT BELDEN SALES.

BELDEN PART NUMBER: UJ-SS1500x750K

DO NOT SCALE DRAWING

DO NOT SCALE DIVAMING								
UNLESS OTHERWISE SPECIFIED	STANDARD TOLERANCES, UNLESS OTHERWISE SPECIFIED	MATERIAL CT A IN II ECC CTEEL		NAME	DATE		Belden Incorporate	ed
BREAK ALL SHARP CORNERS		STAINLESS STEEL	DRAWN	JP	24APR12		www.beldenuniversal.co	m
DE-BURR ALL FEATURES	DIMENSIONS ARE IN INCHES [mm]		CHECKED	RNK	24APR12	TITLE:		
TURNED SURFACES: 63	ANGULAR MACHINED: ±1.0° FRACTIONAL: ±.015"	HEAT TREAT SEE DETAIL	ENG APPR.		24APR12		ASSEMBLY,	
125/	TWO PLACE DECIMAL: ±.010"	DRAWINGS	MFG APPR.				UNIVERSAL JOIN	ΛT
MILLED SURFACES: V	THREE PLACE DECIMAL: ±.005" FOUR PLACE DECIMAL: ±.0005"		Q.A.				ONIVERS (E SOII	W I
PROPRIETARY AND CONFIDENTIAL	CONCENTRICITY: .0025" T.I.R.		COMMENTS:					
THE INFORMATION CONTAINED IN THIS	ALL HOLES TO BE LOCATED ON	FINISH				SIZE	DWG. NO.	REV
DRAWING IS THE SOLE PROPERTY OF BELDEN INCORPORATED. ANY	CENTERLINE (Q) WITHIN .005* T.I.R.	NONE				C.	UJ-SS1500x750K	
REPRODUCTION IN PART OR AS A WHOLE WITHOUT THE WRITTEN PERMISSION OF	INTERPRET GEOMETRIC TOLERANCES					_	63 00 1000x700x	
BELDEN INCORPORATED IS PROHIBITED.	I.A.W. ANSI Y14.5M-1982					SCAL	E: 3:2 WT (Lbs): 1.503 SHEE	T 1 OF 2
	2	l'	2			1		